

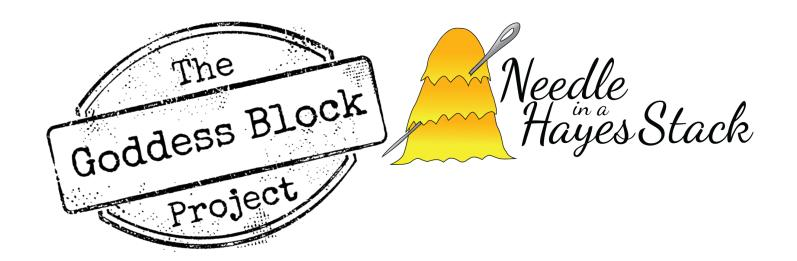
Cut 5 - 3 <sup>3</sup>/<sub>8</sub>" x 3 <sup>3</sup>/<sub>8</sub>", Square




Cut 2 - 4 <sup>1</sup>/<sub>2</sub>" x 4 <sup>1</sup>/<sub>2</sub>", Square Use 2 <sup>1</sup>/<sub>2</sub>" Half Square Triangle to cut 2 HST

Cut 2 - 4 <sup>1</sup>/<sub>2</sub>" x 4 <sup>1</sup>/<sub>2</sub>", Square Use 2 <sup>1</sup>/<sub>2</sub>" Half Square Triangle to cut 2 HST

HST\* - Half Square Triangle







## Square on Point Unit (Opposite Corner Coloring)

Use 1 - 3 <sup>3</sup>/<sub>8</sub> " x 3 <sup>3</sup>/<sub>8</sub> ", Square Add 2 - 2 <sup>1</sup>/<sub>2</sub>" Dark Gray HST Add 2 - 2 <sup>1</sup>/<sub>2</sub>" Dark HST





## Square on Point Unit (Left/Right Corner Coloring)

Use 1 - 3 <sup>3</sup>/<sub>8</sub> " x 3 <sup>3</sup>/<sub>8</sub> ", Square Add 2 - 2 <sup>1</sup>/<sub>2</sub>" Background HST Add 2 - 2 <sup>1</sup>/<sub>2</sub>" Light Gray HST





## **One Corner Cut Away Unit (Small)**

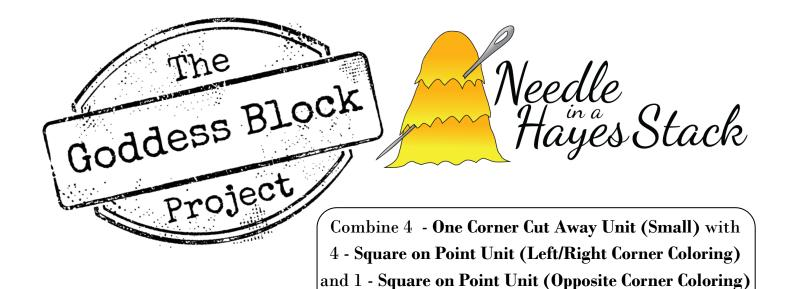
Start with 1 - 4 <sup>1</sup>/<sub>2</sub>" x 4 <sup>1</sup>/<sub>2</sub>" **Dark Gray Square**. Remove one corner with the **Small Corner Cut Away**. Add 1 - 2 <sup>1</sup>/<sub>2</sub>" **Background HST** 





## **One Corner Cut Away Unit (Small)**

Start with 1 - 4 <sup>1</sup>/<sub>2</sub>" x 4 <sup>1</sup>/<sub>2</sub>" **Dark Square**. Remove one corner with the **Small Corner Cut Away**. Add 1 - 2 <sup>1</sup>/<sub>2</sub>" **Background HST** 



to make the Oh My Star! Block.