MODA BLOCKHEADS BLOCK-OF-THE-WEEK 2017

#modablockheads

Block #26 - Cat's Cradle by Betsy Chutchian LAYERED PATCHWORK OPTION BY KTQ, LYNNE HAGMEIER

KT LAYERED PATCHWORK OPTION

(/) CUT SQUARE IN HALF ONCE DIAGONALLY TO YEILD 2 TRIANGLES

LIGHT - A - (3) 2 1/8" sq. (/) B - (3) 2 1/2" sq. $C - (3) 1 \frac{1}{2}$ sq. (/)

DARK - D -(6) 1 7/8" sq. (/) E - (6) 1 1/2" sq.

ASSEMBLY

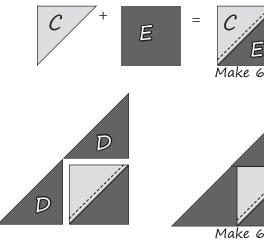
1. Layer a C-light triangle on each Adark square, right sides up, aligning corners; glue in place. Topstitch 1/8" from bias edges of triangles with coordinating cotton thread. Make (6) C/E half squares.

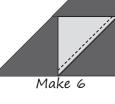
2. Add (2) D-dark triangles to light sides of C/E half square; press toward D.

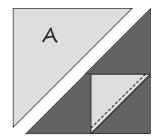
3. Piece the large A-light triangles and C/E/D segment together to create a pieced half square. Make (6) Unit #1 that measure 2 1/2" square.

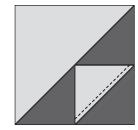
4. Lay out the (6) Unit #1 with (3) B-light squares, as shown, in 9-patch. Sew block together in rows; press toward corners and center B.

Make (1) Cat's Cradle block that measures 6 1/2" square.









Unit #1 - make 6

